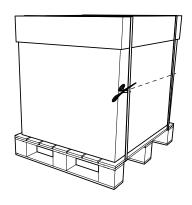
## **Genius XE Series** (All Models)

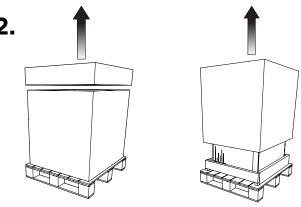
**Unpacking Instruction** 

Please note, the unpacking process requires 2 people † †

1.

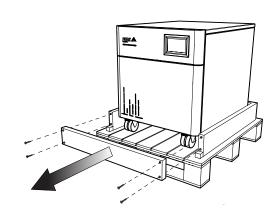


**Cut** the plastic strapping and **remove**.

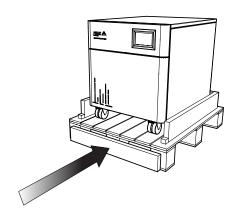


Remove cardboard lid, protective foam packaging and cardboard sleeve. Remove the plastic covering the generator.

3.

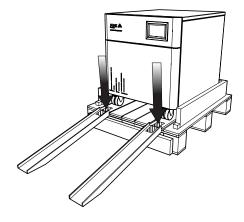


**Remove** the four screws shown, these will be marked in red and remove the front bar.



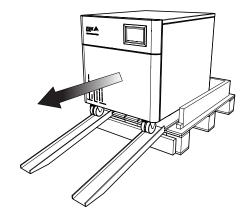
**Place** the front bar against the front of the pallet. Failure to complete this step can cause damage to the generator.

5.



**Attach** the ramps to the front of the pallet using the hook and loop straps. Ensuring they are alligned with the wheels.

6.



Release the brakes and carefully manoeuvre **Generator** down the ramps and into final position.

## ATTENTION Register product to operate and activate 2 year comprehensive on-site warranty

